ACTIVITIES ON ADS AT JAEA



Nuclear Transmutation Technology Group Nuclear Science and Engineering Directorate Japan Atomic Energy Agency

September 26-28, 2006



- 1. New Structure for ADS Development at JAEA
- 2. Scenario Study
- 3. Conceptual Design
- 4. Engineering Feasibility
- 5. Reliability
- 6. Cost
- 7. Current Status of J-PARC Project

 Part of this work was entrusted by the Ministry of Education, Culture, Sports, Science and Technology (MEXT).

September 26-28, 2006

New Structure for ADS Development at JAEA: Midterm Plan

Description in "Midterm Plan" of JAEA

Partitioning

JAEA

New Extractant, Process Design, Laboratory Demonstration,

Transmutation

General

- Nuclear Data and Reactor Physics
- Material Properties of MA and LLFP
- ≻FBR
 - Design, Fuel Irradiation,

►ADS

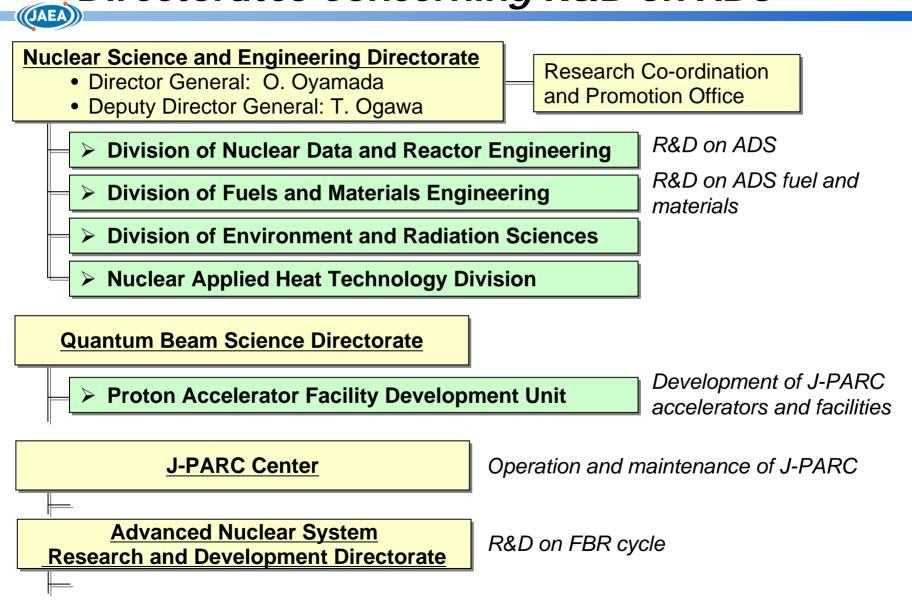
- Design
- Accelerator
- Spallation Target (Material, Thermal-hydraulics)
- Lead-Bismuth Eutectic (LBE) Technology (Corrosion, Po Behavior,..)
- Dedicated MA Fuel

Scenario Study

□Benefit of P&T on HLW Management

September 26-28, 2006

New Structure for ADS Development at JAEA: Directorates Concerning R&D on ADS



September 26-28, 2006

Scenario Study: Characteristics of ADS and Possible Scenarios

Two significant advantages of the dedicated transmutation strategy:

 (1) It can accommodate various situations of the commercial power generation fuel cycle in an appropriate and flexible manner.
 ---- Suitable to the transient phase from LWR to FBR.
 (2) MA can be confined into a small-scale dedicated fuel cycle.
 ---- Helpful for the deployment of the FBR.

Taking these advantages into account, three typical situations of nuclear fuel cycle with the dedicated transmutation system can be assumed:

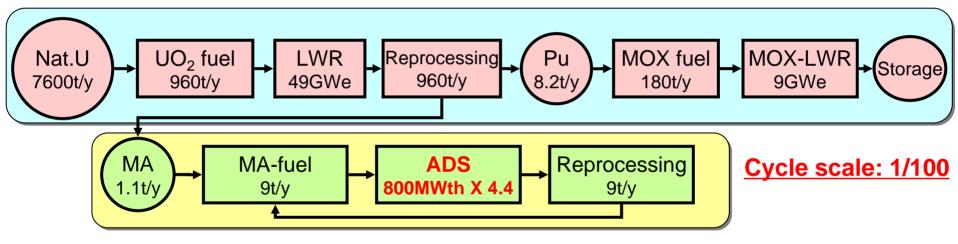
- a. LWR ADS
- b. LWR FBR ADS
- c. FBR ADS

In this scenario study, the total capacity of the nuclear power generation is fixed at 58 GWe for all the situations.

(JAEA



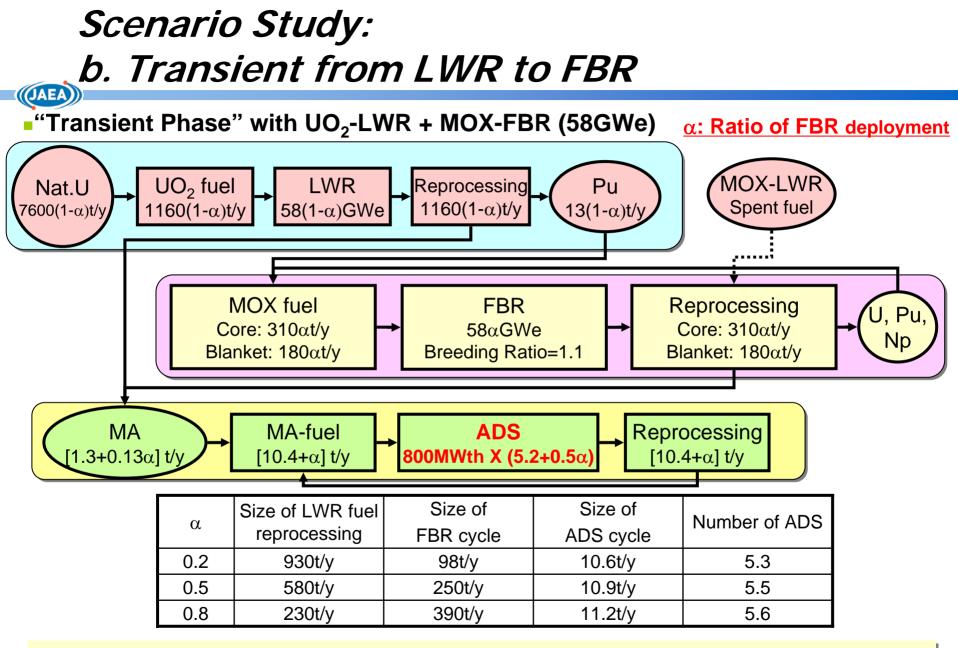
"Pseudo Equilibrium State" with UO₂-LWR + MOX-LWR (58GWe)



MA can be managed in a very small dedicated fuel cycle.

Pu will be stored as MOX spent fuel and then used as FBR fuel.

September 26-28, 2006

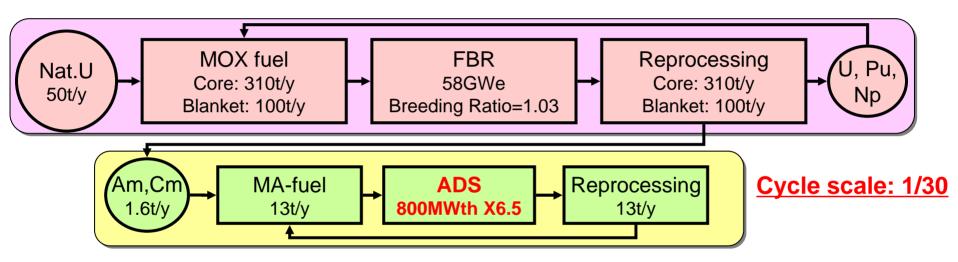


Size of ADS cycle will not be affected by the situation of LWR and FBR cycles.

September 26-28, 2006



•"Symbiotic State" with FBR (58GWe) :



- FBR and ADS co-exist **symbiotically and complementarily**.
- By adopting ADS and its dedicated transmutation cycle, MA can be confined and FBR cycle can be optimized from viewpoints of reliability, safety and economy.
- The scale of ADS cycle is about 1/30 of the commercial FBR cycle.
- The mass flow of the cycle will be about 13 t/y, which means about 50 kg/day of MA fuel will be enough to be fabricated.

September 26-28, 2006

Conceptual Design: Reference ADS

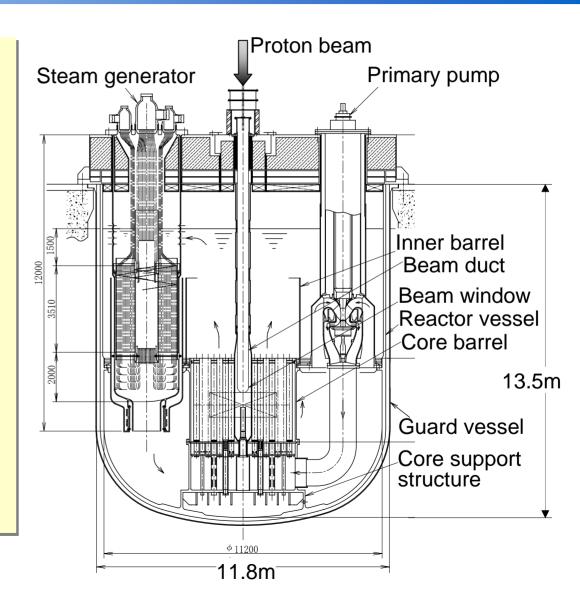
- Proton beam : 1.5GeV
- Spallation target : Pb-Bi
- Coolant : Pb-Bi

JAEA

- Max. k_{eff} = 0.97
- Thermal output : 800MWt
- MA initial inventory : 2.5t
- Fuel composition :

(MA +Pu)Nitride + ZrN Initial loading: Zone-1: Pu/HM=30.0% Zone-2: Pu/HM=48.5%

- Transmutation rate : 10%MA / Year
- 600EFPD, 1 batch



September 26-28, 2006

Engineering Feasibility: Spallation Target and Beam Window

30 MW proton beam with 1.5 GeV causes heat deposition of 15.7MW.

- Conditions and criteria for the beam window:
 - ✓ Inlet temp. : 300 °C
 - ✓ LBE flow: < 2m/s

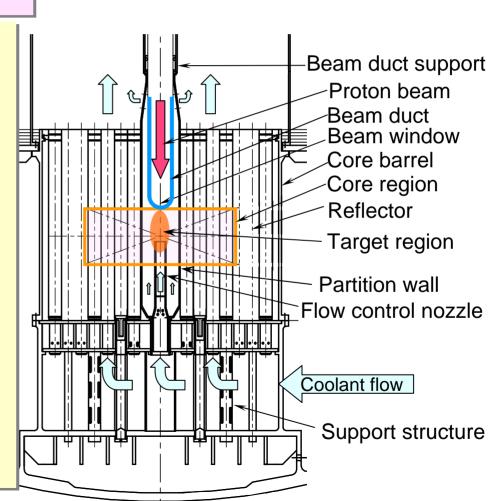
JAEA

- ✓ Temp. of outer surface: < 520°C
- ✓ Structural strength:

Thermal stress, buckling, etc.

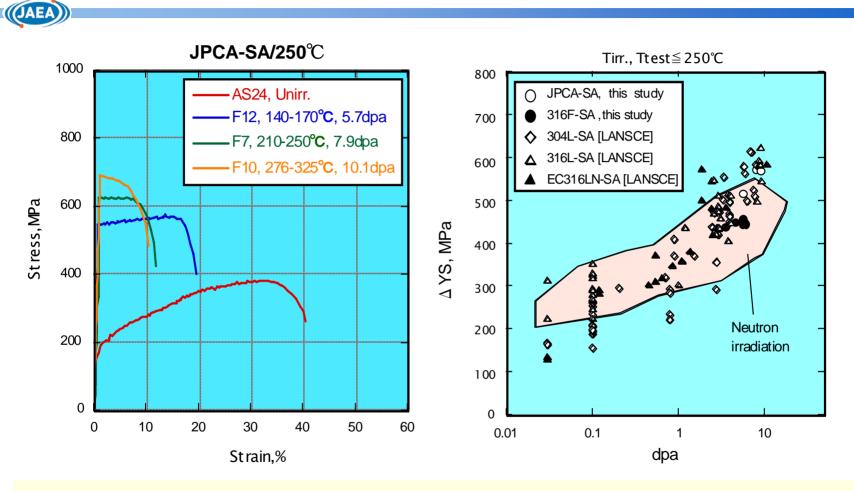
The feasibility of the beam window was verified under the nominal operation conditions, but the effect of corrosion, irradiation and fabrication accuracy should be discussed.

We should accumulate experience on LBE spallation target.



September 26-28, 2006

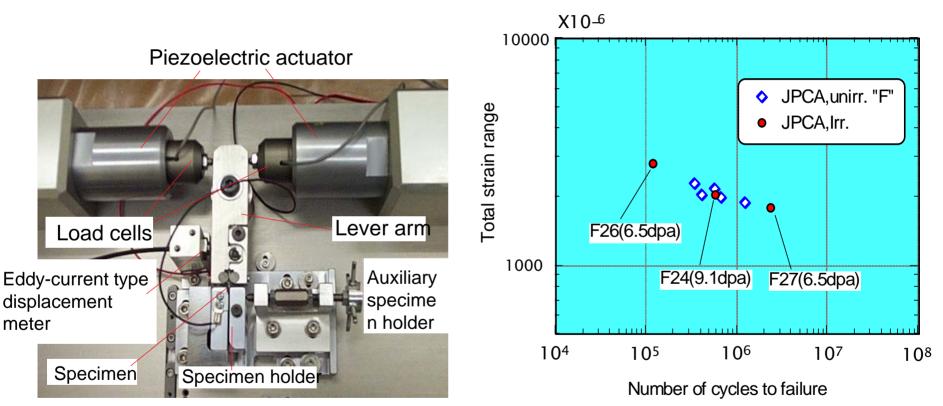
Engineering Feasibility: Tensile Test of Irradiated Materials



The increase in YS of irradiated specimens is within the fission neutron irradiated data band at lower dose. At higher dose, the increase in YS of JPCA-SA shows a tendency to exceed the upper bound the fission neutron irradiated data band.

Engineering Feasibility: Fatigue Test of Irradiated Materials

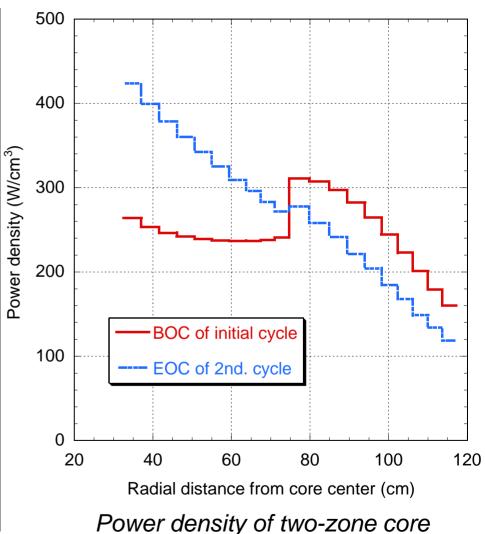
Send fatigue tests for SINQ irradiated specimens



No or little change of the fatigue life was observed for the irradiated JPCA-SA and 316F-SA specimens.

Engineering Feasibility: Reduction of Power Peaking

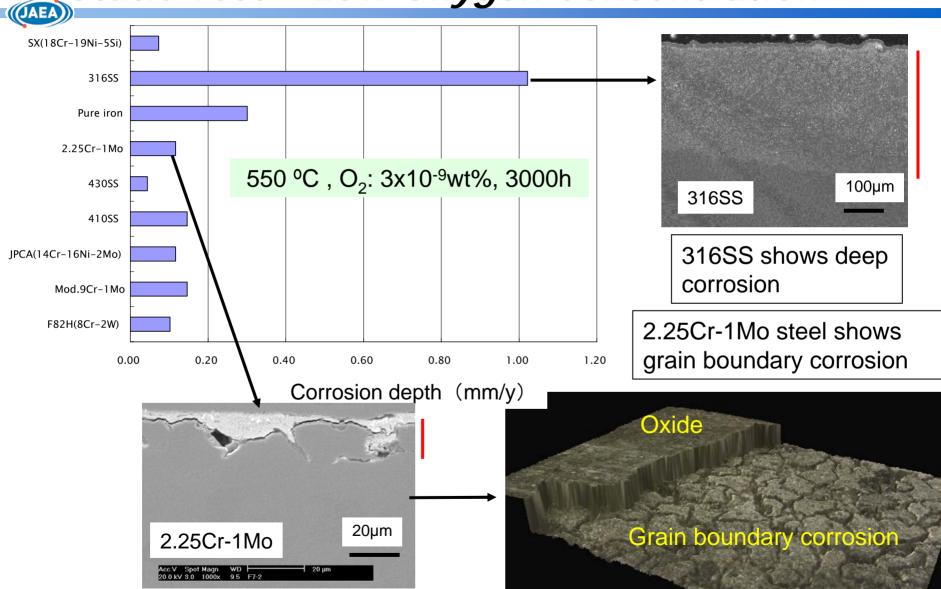
- It is important to reduce the power peaking factor throughout the whole burn-up stage.
- Power peaking will be the highest at EOC of the 2nd. cycle.
- Two-zone core is adopted to reduce power peaking.
- The hot spot pin will be about 600°C at EOC of the 2nd. cycle.
- Efforts to reduce this temperature below 550°C are being continued:
 - ➤More detailed zoning
 - Adjustment of inert matrix (ZrN) at every burnup stage
 - ➤Adoption of partial height fuel
 - Adoption of reactivity adjustment rods, etc.



(axial position: center)

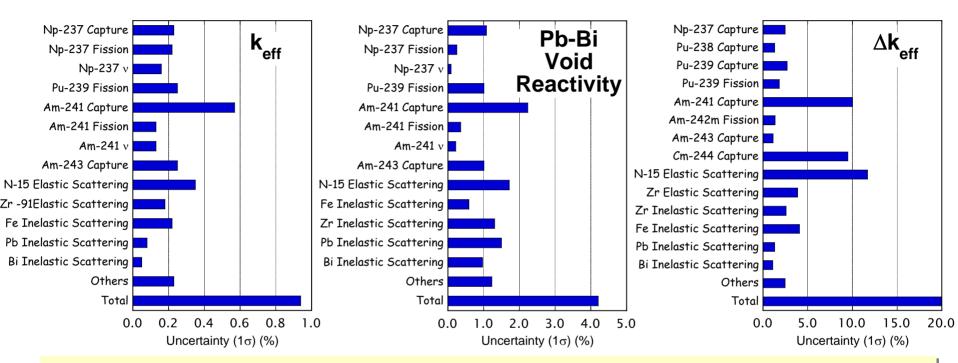
JAEA

Engineering Feasibility: Static Test – Low Oxygen Concentration



September 26-28, 2006

Engineering Feasibility: Uncertainty Estimation for Neutronics Design



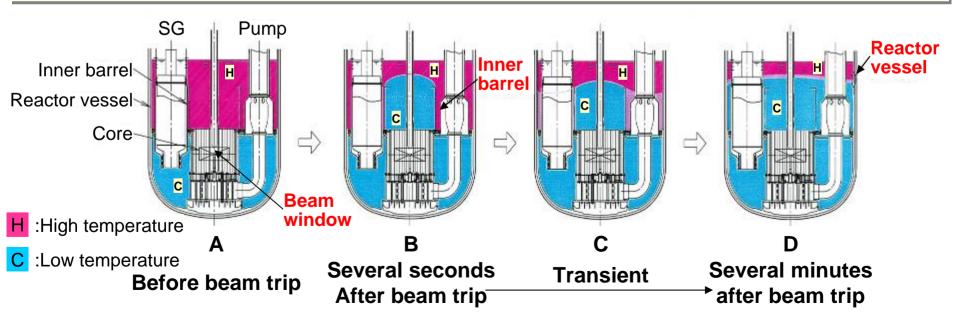
- The reactor physics parameters are very influential for the optimization of core design.
- Uncertainty of reactor physics parameters was estimated on the basis of the sensitivity of nuclear data and the error files evaluated for JENDL-3.3.
- Large uncertainty was found in k_{eff} and burnup reactivity.
- The capture reaction of Am-241 has significant effect.

JAEA

Reliability: Acceptable Beam Trip Frequency

- Thermal stress caused by beam trip is estimated to know acceptable frequency of beam trip.
 - 1. Beam window
 - 2. Inner barrel
 - 3. Reactor vessel

The influence of the beam trip to the power generation system is also estimated.



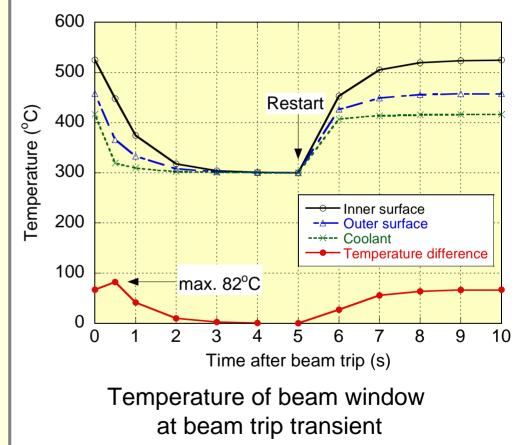
September 26-28, 2006

Reliability: Thermal Shock on Beam Window

Beam window :

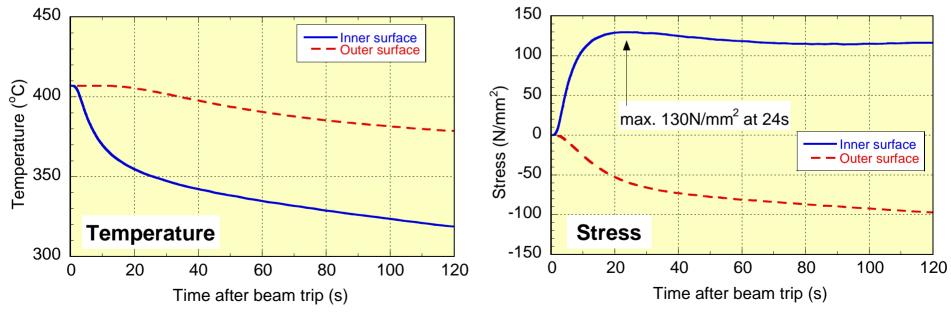
JAEA

- 450mm^{\u03eb}, 2mm^{\u03eb}, 9Cr-1Mo steel, beam power: 30 MW
- Beam trip will cause max. 179 MPa thermal stress 0.5 sec. after the beam trip.
- This thermal stress is much lower than a criteria to prevent buckling failure.
- The acceptable number of this thermal shock : about 10⁵
- Several beam trips per an hour is acceptable for 2 years (about 15,000 hours)
- It should be noted that this estimation is based on the material data without radiation damage.



Reliability: Thermal Shock on Inner Barrel

- Inner barrel : 3cm^t, 9Cr-1Mo steel
- Beam trip will cause max. **130 MPa** thermal stress **24** sec. after the beam trip.
- The stress range will be **260 MPa** considering the following restart transient.
- The acceptable number of this thermal shock : about 10⁴
- 250 trips per year is acceptable for 40 years.



Temperature and stress of inner barrel at beam trip transient

September 26-28, 2006

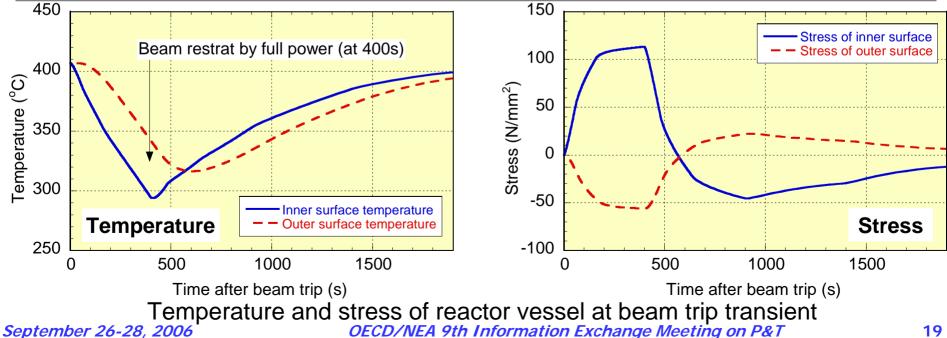
JAEA

Reliability: **Thermal Shock on Reactor Vessel**

Reactor vessel : 5cm^t, 9Cr-1Mo steel

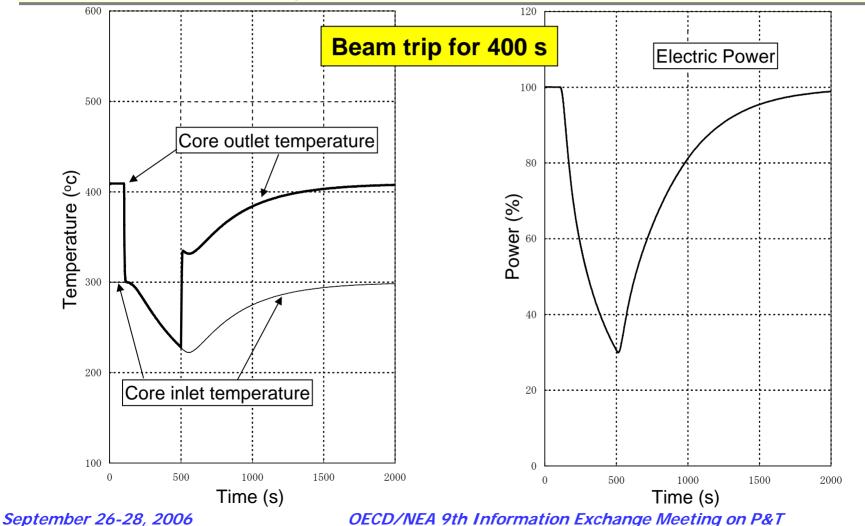
JAEA

- Temperature difference between inner and outer surface will cause 113 MPa thermal stress just before beam restart (400 s).
- Additionally, the formation of the temperature stratification and the LBE level lowering by thermal shrinkage will also cause **109 MPa**.
- In total, the stress range will be **270 MPa** considering the following restart
- The acceptable number of this thermal shock : about 10⁴
- 250 trips per year is acceptable for 40 years.



Reliability: Behavior of Electric Power Generation System

 Saturated steam cycle with steam drums enables us to continue power generation in case of short beam trip.



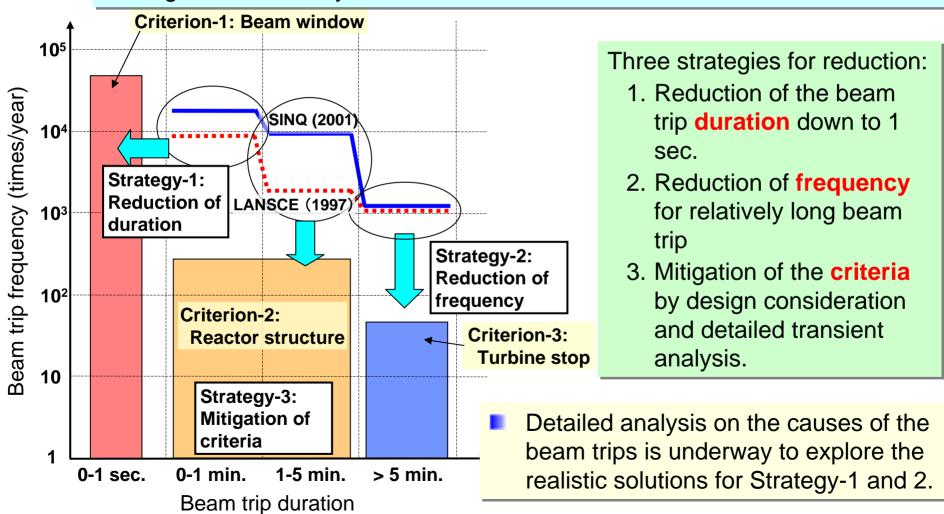


Three criteria depending on the beam trip duration *T*

Beam trip duration <i>T</i>	Acceptable frequency	Remarks	
<i>T</i> < 1 sec.	10⁵ / 2 year (50,000 / y)	Beam window life time	
1 sec. < <i>T</i> < 5 min.	10⁴ / 40 year (250 /y)	Fatigue failure of reactor structure	
<i>T</i> > 5 min.	Once a week (50 /y)	System availability	

Reliability: Strategy to Reduce Beam Trip Frequency

SINQ and LANSCE experiences show 1 or 2 orders of frequency reduction might be necessary to meet the criteria.



September 26-28, 2006

Cost:

(JAEA)

Preliminary Estimation

Preliminary Estimation of ADS Cost (billion Japanese Yen = 10⁹ JY)

ltems	Construction	Operation and maintenance	Decommissioning	Total
ADS-reactor	150	240 ^{a)}	12 ^{b)}	402
ADS-accelerator	76	122 ^{a)}	6 ^{b)}	204
Total	226	362	18	606

a) 4% of construction cost per year. b) 8% of construction cost

ADS Cycle Cost (10⁹ JY)

Cost	Bala
2450	
570	
520	
450	🗖 abou
-750	cost
-1900	
	Cost
1340	
	2450 570 520 450 -750 -1900

Balance : 0.12 ~ 0.13 JY/kWh

(discount rate : 0 %)

about 2-3 % increase of the electricity cost in Japan.


Cost of ADS is the most influential.

Current Status of J-PARC Project: Site Plan




September 26-28, 2006

Current Status of J-PARC Project: LINAC Klystron Gallery



September 26-28, 2006

Current Status of J-PARC Project: LINAC Beam Line

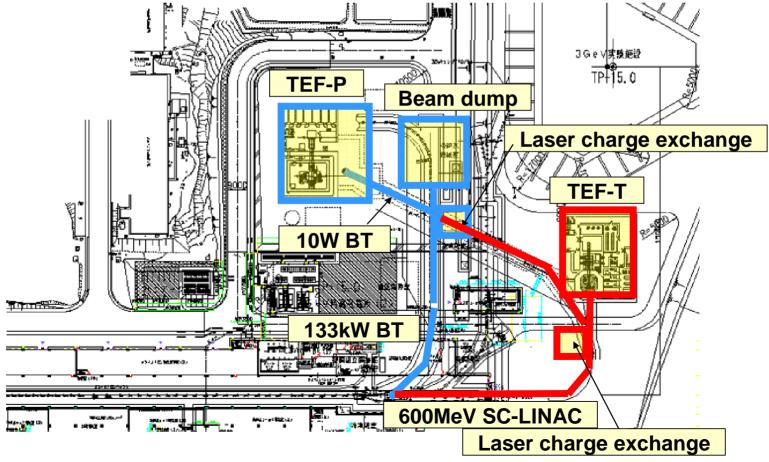


September 26-28, 2006

Current Status of J-PARC Project: Transmutation Experimental Facility

Transmutation Experimental Facility (TEF) : Phase-2 Program.

- TEF consists of the Transmutation Physics Experimental Facility (TEF-P) and the ADS Target Test Facility (TEF-T).
- Because of the budget shortage, **step by step construction** will be necessary.



September 26-28, 2006

(JAEA)

OECD/NEA 9th Information Exchange Meeting on P&T

Current Status of J-PARC Project: Call for Preliminary Letters Of Intent

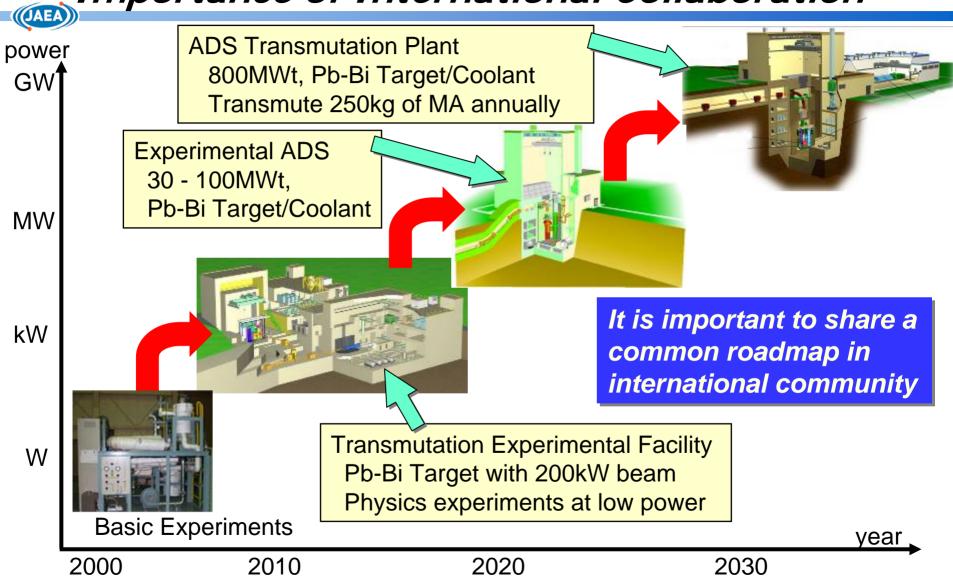
- The project team is calling for the *Preliminary Letters Of Intent* (*Pre-LOI*) for TEF.
- Purposes:

JAEA

- To know which groups have an interest in this activity.
- To reflect the proposals on the specifications and layout of the TEF
- To establish an appropriate collaboration scheme between J-PARC and the anticipated outside users.
- Up to now, we received about 30 proposals on
 - Reactor physics for ADS
 - Experiments using MA for both FR and ADS
 - High energy particle behavior
 - MA cross section measurement using pulsed spallation source
 - Engineering feasibility of LBE spallation target, etc.

We are still accepting proposals, so please do not hesitate to contact us.

Step-by-step Approach for ADS and Importance of International Collaboration



September 26-28, 2006

Concluding Remarks

- The new organization JAEA continues the R&D efforts on the ADS.
- Scenario study shows the flexible nature of ADS to manage MA, and one of ultimate options would be FBR-ADS symbiotic state.
- The engineering feasibility of ADS is being studied on beam window and core performance.
- The reliability of ADS, especially for beam trip transient, is also being studied and the strategy to enhance the reliability is being discussed.
- The preliminary cost estimation shows that about 2-3% of cost increase would be expected to introduce P&T technology with ADS.
- The TEF of J-PARC Project is waiting for the approval, and the Pre-LOI is now being called for.

JAEA